

# **Pure C&G IX**

## **Data Sheet**

Made for **≰** iPhone | iPad | iPod

7IX

5IX

3IX

DIX



### S-Receiver

- 46 dB / 110 dB SPL (2 ccm coupler)
- 56 dB / 120 dB SPL (Ear simulator)

### **M-Receiver**

- 60 dB / 119 dB SPL (2 ccm coupler)
- 70 dB / 129 dB SPL (Ear simulator)

### P-Receiver

- 65 dB / 122 dB SPL (2 ccm coupler)
- 75 dB / 131 dB SPL (Ear simulator)

#### **HP-Receiver**

- 75 dB / 131 dB SPL (2 ccm coupler)
- 83 dB / 138 dB SPL (Ear simulator)

## Pure C&G IX | Technical Data

Туре		S-Receiver		M-Receiver	
		2 ccm coupler	Ear simulator	2 ccm coupler	Ear simulator
Output sound pressure level					
OSPL 90 at 1.6 kHz		_	110 dB SPL	_	123 dB SPL
OSPL 90 (peak)		110 dB SPL	120 dB SPL	119 dB SPL	129 dB SPL
HFA OSPL 90		102 dB SPL	_	115 dB SPL	
Fitted OSPL 90		_	_	_	_
Full-on gain				'	
FOG at 1.6 kHz		_	44 dB	_	58 dB
FOG (peak)		46 dB	56 dB	60 dB	70 dB
HFA FOG		38 dB	_	51 dB	_
Reference test gain		25 dB	35 dB	38 dB	48 dB
Frequency, noise and directivity	у				
Frequency range	7IX 5IX	100 – 10000 Hz 100 – 8700 Hz	100 – 10000 Hz 100 – 8800 Hz	100 – 9500 Hz 100 – 8700 Hz	100 – 10000 Hz 100 – 8800 Hz
	3IX	100 – 8700 Hz	100 – 8300 Hz	100 – 8700 Hz	100 – 8300 Hz
Equivalent input noise		16 dB SPL	19 dB SPL	16 dB SPL	19 dB SPL
Total harmonic distortion at 500 / 800 / 1600 / 3200 Hz		1/1/1/1%	1/1/2/—%	1/1/1/1%	2/2/3/—%
Tinnitus noiser broadband	max.	65 dB SPL	_	70 dB SPL	_
AI-DI		4.0 dB		4.0 dB	
Latency		< 15 ms		< 15 ms	
Inductive coil sensitivity				'	
MASL (1 mA/m) at 1.6 kHz		_	_	_	_
HFA MASL (1 mA/m)		_	<del>_</del>	_	_
HFA SPLITS (left/right)		_	_	_	_
RSETS (left/right)		_	_	_	_
HFA SPLIV		_	_	_	_
Battery				'	
Battery runtime (without streaming	e (without streaming) up to 2		8 h up to 28 h		28 h
Battery runtime (incl. 5 h streaming)		up to 24 h		up to 24 h	
Cellphone Compatibility					
Microphone mode		0.65 – 0.96 GHz 1.4 – 2.7 GHz		0.65 – 0.96 GHz 1.4 – 2.7 GHz	
Telecoil mode		_		_	

<sup>—</sup> not applicable

Refer to section "Further information" for additional information on the values.

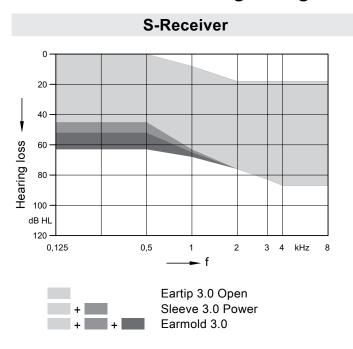
## Pure C&G IX | Technical Data

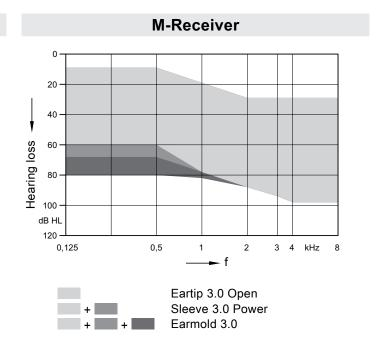
Туре		P-Receiver		HP-Receiver	
		2 ccm coupler	Ear simulator	2 ccm coupler	Ear simulator
Output sound pressure lev	el				
OSPL 90 at 1.6 kHz		_	129 dB SPL	_	136 dB SPL
OSPL 90 (peak)		122 dB SPL	131 dB SPL	131 dB SPL	138 dB SPL
HFA OSPL 90		120 dB SPL		124 dB SPL	_
Fitted OSPL 90		_	_	_	_
Full-on gain					
FOG at 1.6 kHz		_	69 dB	_	82 dB
FOG (peak)		65 dB	75 dB	75 dB	83 dB
HFA FOG		61 dB	<del>_</del>	69 dB	<del>_</del>
Reference test gain		43 dB	54 dB	47 dB	61 dB
Frequency, noise and direct	ctivity				
Frequency range	7IX 5IX, 3IX	100 – 7400 Hz 100 – 7400 Hz	100 – 8000 Hz 100 – 8000 Hz	100 – 7700 Hz 100 – 7700 Hz	200 – 7500 Hz 200 – 7500 Hz
Equivalent input noise		14 dB SPL	16 dB SPL	15 dB SPL	8 dB SPL
Total harmonic distortion at 500 / 800 / 1600 / 3200 Hz		1/2/1/1%	2/3/3/—%	1/2/1/1%	2/3/2/—%
Tinnitus noiser broadband	max.	75 dB SPL	_	85 dB SPL	_
AI-DI		4.0 dB		4.0 dB	
Latency		< 15 ms		< 15 ms	
Inductive coil sensitivity					
MASL (1 mA/m) at 1.6 kHz			_	_	_
HFA MASL (1 mA/m)			_	_	_
HFA SPLITS (left/right)			_	_	_
RSETS (left/right)			_	_	_
HFA SPLIV		_	_	_	_
Battery					
Battery runtime (without streaming)		up to 28 h		up to 28 h	
Battery runtime (incl. 5 h streaming)		up to 24 h		up to 24 h	
Cellphone Compatibility					
Microphone mode		0.65 – 0.96 GHz 1.4 – 2.7 GHz		0.65 – 0.96 GHz 1.4 – 2.7 GHz	
Telecoil mode		<del>_</del>		_	

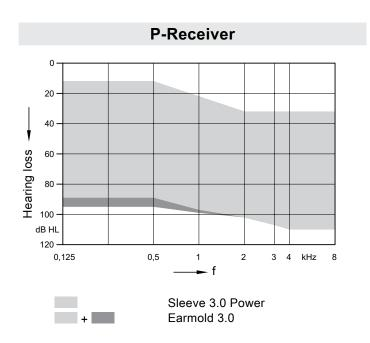
not applicable

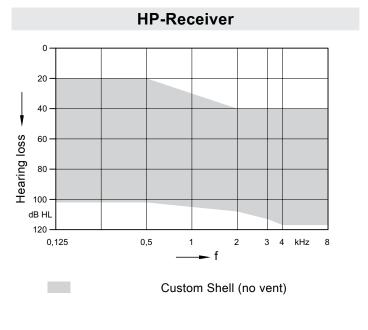
Refer to section "Further information" for additional information on the values.

# Pure C&G IX | Fitting Range



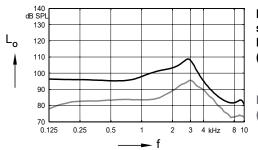






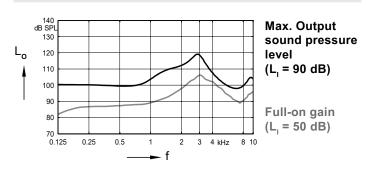
## S-Receiver (Sleeve 3.0 Power) | Basic Data

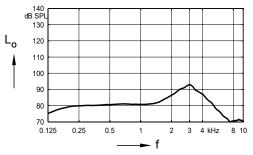
## 2 ccm coupler



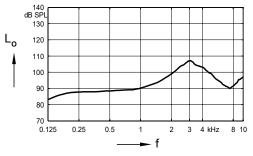
Max. Output sound pressure level  $(L_1 = 90 \text{ dB})$ 

Full-on gain  $(L_1 = 50 \text{ dB})$ 





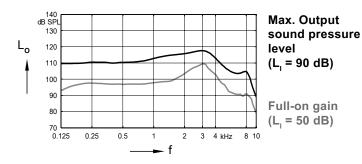


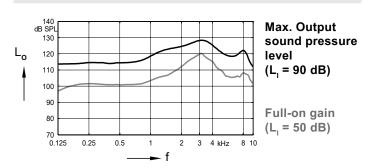


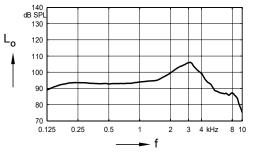
**Basic acoustic** response  $(L_1 = 60 \text{ dB})$ 

# M-Receiver (Sleeve 3.0 Power) | Basic Data

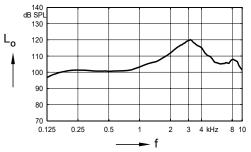
## 2 ccm coupler







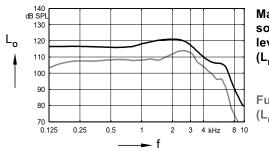
Frequency response  $(L_1 = 60 \text{ dB})$ 



**Basic acoustic** response  $(L_1 = 60 \text{ dB})$ 

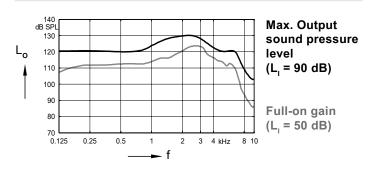
# P-Receiver (Earmold 3.0) | Basic Data

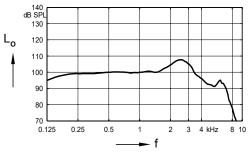
## 2 ccm coupler



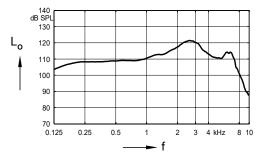
Max. Output sound pressure level  $(L_1 = 90 \text{ dB})$ 

Full-on gain  $(L_1 = 50 \text{ dB})$ 





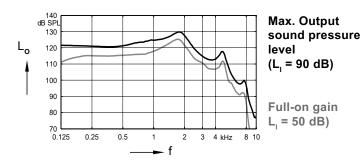
Frequency response  $(L_1 = 60 \text{ dB})$ 

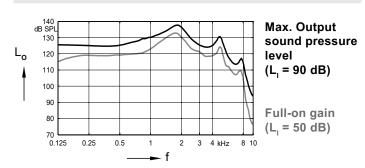


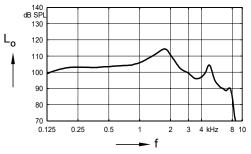
**Basic acoustic** response  $(L_1 = 60 \text{ dB})$ 

## HP-Receiver (Custom Shell) | Basic Data

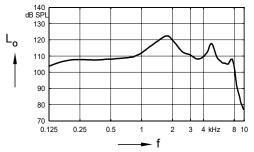
## 2 ccm coupler







Frequency response  $(L_1 = 60 \text{ dB})$ 



**Basic acoustic** response  $(L_1 = 60 \text{ dB})$ 

## Pure C&G IX | Further information

#### **Abbreviations**

The following abbreviations are used in this datasheet:

SPL Sound Pressure Level

OSPL Output Sound Pressure Level HFA High Frequency Average

**FOG** Full-On Gain

MASL Magneto Acoustical Sensitivity Level

**SPLITS** Coupler SPL for an Inductive Telephone Simulator **RSETS** Relative Simulated Equivalent Telephone Sensitivity

**SPLIV** SPL In a Vertical magnetic field AI-DI Articulation Index - Directivity Index **IRIL** Input Related Interference Level **RTF** Reference Test Frequency **ASHA** Audio Streaming for Hearing Aids

#### Standards and additional information

- All measurements with the 2 ccm coupler were performed according to ANSI S3.22-2014 and IEC 60118-0:2015 if applicable.
- All measurements with an ear simulator were performed according to IEC 60118-0:1983 + A1:1994 and to DIN 45605 (frequency range) if applicable.
- All Cellphone Compatibility measurements were performed according to IEC 60118-13:2019, EN IEC 60118-13:2020 and ANSI C63.19-2019.
- Cellphone Compatibility definition: It is expected that the hearing aid user can effectively use a compliant wireless device held in a talking position at the ear. Maximum achievable Cellphone Compatibility range: 0.65-0.96 GHz and 1.4-2.7 GHz.
- Curves and figures representing FOG are measured with 20 dB reduction and 70 dB SPL input level.
- Figures representing Equivalent Input Noise incorporate a moderate expansion.
- Tinnitus noiser measurement conditions: all tinnitus single frequency sliders in max position, master volume slider in default position (0 dB) and local volume control in default position.
- Inductive coil sensitivity values, inductive response curves and T ratings apply for instruments with telecoil only.
- The current consumption is measured in reference test setting (RTS) according to the applicable standards. Due to the settling behaviour of hearing aids supporting RF (Radio Frequency), the battery current is measured 3 minutes after turning on (note: no pairing).
- The battery runtime is based on first fit settings using 60 % of the fitting range and an ISTS (International Speech Test Signal) input signal at 65 dB SPL (note: pairing established). The actual battery runtime is determined by battery quality, hearing loss, sound environment, usage and activated feature set. Regarding RF usage, Bluetooth audio streaming from phone to hearing aid and from hearing aid to phone are considered.
- Extended bandwidth up to 12 kHz for 7 IX devices only.
- The following acoustic connections/ear pieces were used:
  - S-Receiver Unit and M-Receiver Unit: Sleeve 3.0 Power
  - P-Receiver Unit: Earmold 3.0 - HP-Receiver Unit: Custom Shell

#### Special note for instruments with built-in lithium-ion rechargeable battery

The runtime of all lithium-ion rechargeable batteries reduces over time. The estimates are based on fresh lithium-ion rechargeable battery capacity. Under normal operating conditions, the battery will retain up to 80 % of its initial capacity after 3 years of use. Please note that battery performance will vary depending on individual usage patterns and environmental conditions.

**≰**iPhone | iPad | iPod

"Made for iPhone", "Made for iPad", and "Made for iPod" mean that an electronic accessory has been designed to connect specifically to iPhone, iPad, or iPod, respectively, and has been certified by the developer to meet Apple performance standards. Apple is not responsible for the operation of this device or its compliance with safety and regulatory standards. Please note that the use of this accessory with iPhone, iPad, or iPod may affect wireless performance.